# 27<sup>th</sup> ASILOMAR CONFERENCE on MASS SPECTROMETRY

Sponsored by American Society for Mass Spectrometry

# **METABOLOMICS**

Friday, September 30 - Tuesday, October 4, 2011 Asilomar Conference Center, Pacific Grove, CA

**Program Chairs** 

**Oliver Fiehn** University of California, Davis

**A. Daniel Jones** *Michigan State University* 

#### **Table of Contents**

General Information & Sponsors	1
Friday Program	3
Saturday Program	7
Sunday Program	11
Monday Program	15
Poster Session 1	17
Poster Session 2	19
Map of Asilomar Campus	21
Monterey Bay Attractions	22
Participant Directory	23

#### **ACMS** Committee

Carolyn J. Cassady University of Alabama

> Glen Jackson Ohio University

Rebecca A. Jockusch University of Toronto

**Gary Glish** 

UNC Chapel Hill

**Internet Access.** There is complimentary wi-fi access in the session room, sleeping rooms, and the temporary Social Hall (Woodside *adjacent to Crocker Dining Hall.*)

**Meals at Asilomar.** For attendees lodging at Asilomar you will receive a meal ticket for all meals beginning with dinner on Friday and ending with lunch on Tuesday. Vegetarian option is always available upon request at the meal line. For Tuesday a box lunch has been requested for you, please use your lunch ticket to pick up your box lunch on Tuesday morning at breakfast.

For attendees staying off-site you will receive lunch tickets for Saturday, Sunday and Monday. Off-site lodgers wishing to purchase breakfast or dinner meal tickets may purchase them at the Asilomar Conference Center registration area in the Administration Building.

To-Go Lunches on Saturday, Sunday or Monday: If you wish to take your lunch to the beach or elsewhere, please go to the regular lunch window and request a "To-Go Lunch".

**Conference Banquet and After-Dinner Talk.** An upgraded meal served in Seascape (adjacent to Crocker Dining Hall). Ticket is required. For onsite lodgers, please bring a regular dinner ticket and your special banquet ticket to the meal.

Following dinner we will reconvene in the session room for an after-dinner talk by **Cheryl Kerfeld**, *DOE Joint Genomics Institute (JGI)* and *UC Berkeley*, entitled Sequences and Consequences. All attendees are invited to attend this talk. Dessert will be served after Dr. Kerfeld's talk along with wine, beer and other beverages. This will also be the final viewing of the Session 2 posters.

**Evening Wine & Beer Mixers and Poster Sessions.** Each evening there is a Wine & Beer Mixer, many supported by the conference sponsors. These mixers are an opportunity to continue lively discussion and visit with poster presenters.

#### Presenter Guidelines.

*Poster presenters in* **Session 1**: Please mount your poster display on Friday before 6:00 pm. Remove your poster after the Saturday evening mixer. See pages 17-18 for listing of Session 1 posters.

*Poster presenters in Session 2:* Please mount your poster display on Sunday by 9:00 am. Remove your poster after the Monday evening mixer. See pages 19 - 20 for listing of Session 2 posters.

*Speakers.* Please arrive in the Chapel 15 minutes prior to the start of the session to set up your laptop computer or load your presentation onto the conference computer (PC). If you have a Mac, please bring your adapters.

#### **Program Overview.**

Friday	Evening Session	7:15 – 10:00 pm
Saturday	Morning Sessions Afternoon Session Evening Session	9:00 – 11:50 am 1:00 – 4:00 pm 7:15 – 10:00 pm
Sunday	Morning Session Free Afternoon Evening Session	9:00 – 11:50 am 7:15 – 10:00 pm
Monday	Morning Session Afternoon Session Metabolomics Society Banquet After-Dinner Talk	9:00 – 11:50 am 1:00 – 4:00 pm 4:00 - 6:00 pm 6:00 – 7:15 pm 7:15 – 8:00 pm

**Survey.** You will receive an email with a link to the online conference survey. Your feedback is appreciated.

**Sunday Afternoon.** There is a free afternoon scheduled for Sunday. Please see page 22 of this program for some suggested activities. Conference attendees are encouraged to join others for outings (rent bikes and ride on 17-Mile Drive, visit the Aquarium, etc.) A sign-up board available in the session room.

#### **CONFERENCE SPONSORS**

Thank you to these companies for their generous support of the Wine & Beer Mixers. Look for their corporate poster and presentation on the day of their sponsorship.

> Agilent Technologies, Friday Evening Mixer Waters Corporation, Saturday Evening Mixer Bruker Daltonics, Sunday Evening Mixer

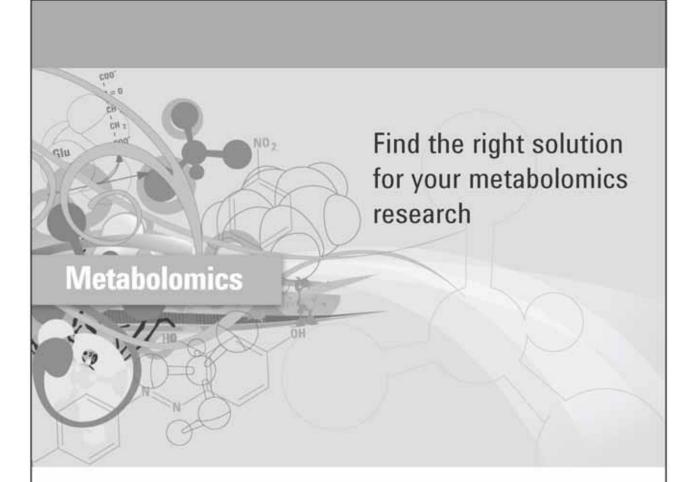
### **METABOLOMICS**

The 2011 ASMS Asilomar *Metabolomics* meeting will promote an in-depth discussion of current problems and perspectives of mass spectrometry-based metabolomics. This meeting is endorsed by the Metabolomics Society.

We will challenge ideas and concepts throughout the conference and have allocated ample time for discussions, e.g. during evening receptions. In addition to invited speakers, there will be poster sessions and oral contributions based on abstract submissions. We will focus on a range of hot topics, including: databases; metaboloic fluxes, compound identifications and separations; metabolite imaging; secondary metabolism; metabolomics in human diseases and quality control in metabolite quantifications.

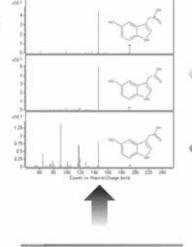
3:00 pm	Guest Room Check-in, Asilomar Main Lobby
4:00 – 6:00 pm	Conference Registration, Asilomar Main Lobby
6:00 – 7:00 pm	Asilomar dinner for on-site lodgers, Crocker Dining Hall. Ticket required.
7:15 – 8:35 pm	Opening Session Metabolomic Databases
7:15 – 7:20 pm	Opening Remarks from Conference Organizers Oliver Fiehn and Dan Jones
7:20 – 7:55 pm	<b>Sue Rhee</b> , <i>Carnegie Institution for Science</i> Reconstruction and Application of Plant Metabolic Networks
7:55 – 8:30 pm	<b>Oliver Fiehn</b> , <i>UC Davis</i> Towards an International MassBank
8:30 - 8:35 pm	Steve Fischer, Agilent Technologies
8:30 – 10:00 pm	Wine & Beer Mixer and Poster Session 1 (pages 17 - 18 for poster list) Special thanks to Agilent Technologies for support of tonight's mixer!

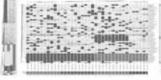
#### FRIDAY, SEPTEMBER 30, 2011



Agilent's metabolomics workflow solutions include software that can help you identify common metabolites. The new enhanced Agilent METLIN Personal Compound Database and Library contains more than 27000 compounds with approximately 3000 compounds having MS/MS spectra — you can identify metabolites with greater confidence.

With Agilent's industry-leading separation technologies, high-performance MS systems, and integrated informatics software, Agilent offers comprehensive solutions for metabolomics studies.







**m** |



www.metabolomics-lab.com



# Agilent Technologies

# **SATURDAY, OCTOBER 1, 2011**

7:30 – 9:00 am	Asilomar Breakfast for on-site lodgers, Crocker Dining Hall. Ticket required.
9:00 am– 12:10 pm	Morning Session, <i>Lloyd Sumner presiding</i> Quality Control in High-Throughput Metabolomics,
9:00 – 9:50 am	<b>Nicola Zamboni</b> , <i>ETH Zurich</i> Deep Phenotyping of Genomes by High-Throughput Metabolomics
9:50 – 10:10 am	Mine Palazoglu, UC Davis Quality Control in a Metabolomics Laboratory - Back to Basics
10:10 – 10:40 am	Coffee Break
10:40 – 11:15 am	<b>A. Daniel Jones</b> , <i>Michigan State University</i> Large-scale Profiling of Plant Metabolites: How Should We Address Conflicts Between Metabolome Depth and Analytical Throughput?
11:15 - 11:50 am	<b>Chris Beecher</b> , <i>University of Michigan</i> Lab Techniques to Minimize Technical Errors in Metabolomic Analyses
12:10 – 1:00 pm	Asilomar Lunch for all participants, Crocker Dining Hall. Ticket required.
1:00 – 3:50 pm	Afternoon Session, Bernd Markus Lange presiding Separation/Identification of Complex Mixtures I
1:00 – 1:35 pm	<b>Philip Britz-McKibbin</b> , <i>McMaster University</i> New Advances in Capillary Electrophoresis-Mass Spectrometry for Metabolomics
1:35 – 2:10 pm	<b>Robert Synovec</b> , <i>University of Washington</i> Application of GC-MS and GC x GC-TOFMS with Chemometrics to Address Emerging Challenges in Metabolomics
2:10 – 2:40 pm	Coffee Break
1:00 – 3:50 pm	Afternoon Session, Oliver Fiehn presiding Separation/Identification of Complex Mixtures II
2:40 - 3:15 pm	<b>Robert Mistrik</b> , <i>HighChem</i> Substructure Paths for Compound Identifications
3:15 - 3:50 pm	John McLean, Vanderbilt University Structural Resolution of Carbohydrate Positional and Structural Isomers Based on Gas-Phase Ion Mobility-Mass Spectrometry
6:00 – 7:00 pm	<b>Asilomar dinner for on-site lodgers</b> , <i>Crocker Dining Hall.</i> <i>Asilomar meal ticket required.</i>
7:15 – 8:30 pm	Evening Session, Nick Winograd presiding Imaging
7:15 – 7:50 pm	Gary Siuzdak, The Scripps Research Institute Implications of Metabolite Imaging for Understanding Mechanisms of Disease
7:50 – 8:25 pm	Jonathan Sweedler, University of Illinois Measuring Cell to Cell Differences in the Brain Metabolome
8:25 - 8:30 pm	Don Harris, Waters Corporation
8:30 – 10:00 pm	Wine & Beer Mixer and Poster Session 1 (pages 17 - 18 for poster list) Special thanks to Waters Corporation for support of tonight's mixer!



StepWave<sup>™</sup> ultra-sensitive, robust ion optics with in-built noise rejection.

### [INTRODUCING THE WATERS SYNAPT G2-S]

Waters introduces the next step in SYNAPT® High Definition Mass Spectrometry™. The new SYNAPT G2-S allows you to extract unparalleled amounts of information in less time, with the proven extra dimension of high-efficiency ion mobility separations. And with the addition of revolutionary high-sensitivity StepWave™ technology, SYNAPT G2-S enables qualitative and quantitative analysis at lower concentrations than any other high resolution mass spectrometer. SYNAPT G2-S. The best just got better. See it now at waters.com/G2S

©2011 Waters Corporation. Waters and SYNAPT are registered trademarks of Waters Corporation. High Definition Mass Spectrometry, StepWave and The Science of What's Possible are trademarks of Waters Corporation.

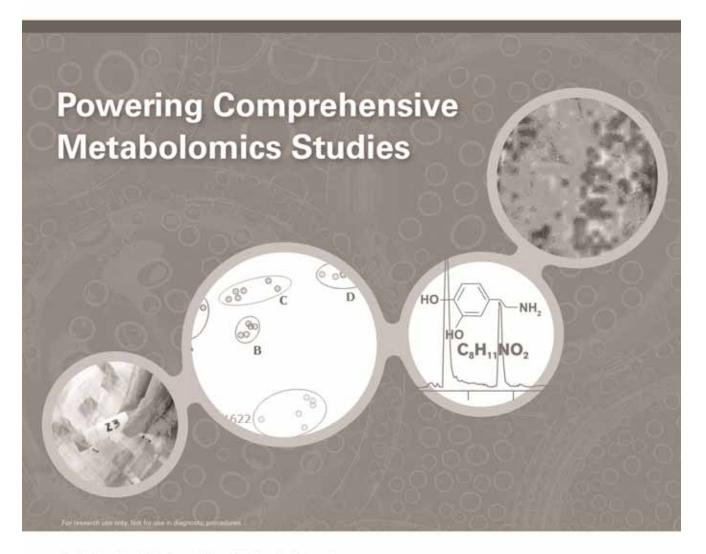


Waters THE SCIENCE OF WHAT'S POSSIBLE.

## **SUNDAY, OCTOBER 2, 2011**

7:30 – 9:00 am	<b>Asilomar Breakfast for on-site lodgers</b> , <i>Crocker Dining Hall.</i> <i>Asilomar meal ticket required.</i>
9:00 – 11:50 am	Morning Session, A. Daniel Jones presiding Secondary Metabolism
9:00 – 9:35 am	William H. Gerwick, <i>The Scripps Insitute of Oceanography</i> Exploring the Secondary Metabolomes of Marine Cyanobacteria Using Mass Spectrometry
9:35 – 10:10 am	Lloyd W. Sumner, <i>Noble Foundation</i> Integrated Metabolomics for Gene Discovery and Novel Insight Into <i>Medicago</i> <i>truncatula</i> Secondary Metabolism
10:10 - 10:40 am	Coffee Break
10:40 – 11:15 am	<b>Bernd Markus Lange</b> , <i>Washington State University</i> Regulation and Biotechnological Enhancement of terpenoid Essential Oil Biosynthesis
11:15 - 11:50 am	Joseph Noel, Salk Institute Evolution of Terpene Synthases
12:25 pm – 1:00 pm	<b>Asilomar Lunch for all participants</b> , <i>Crocker Dining Hall.</i> <i>Asilomar meal ticket required.</i>
1:00 – 6:00 pm	Free Time
6:00 – 7:00 pm	Asilomar dinner for on-site lodgers, Crocker Dining Hall. Ticket required.
7:15 – 8:25 pm	Evening Session, <i>Joseph Noel presiding</i> Lipids
7:15 - 7:50 pm	<b>Gavin Reid</b> , <i>Michigan State University</i> High-Resolution Lipidomic Profiling and Chemical Labeling to Monitor the Metastatic Potential of Colon Adenocarcinoma Cell lines and their Secreted Exosomes
7:50 - 8:25 pm	Nick Winograd, Pennsylvania State University TOF-SIMS Imaging of Lipid Membranes
8:25 - 8:30 pm	Sandy Yates, Bruker Daltonics
8:30 – 10:00 pm	Wine & Beer Mixer and Poster Session 2 (pages 19 - 20 for poster list) Special thanks to Bruker Daltonics for support of tonight's mixer!





Definitive Identification of Small Molecule Biomarkers

Bruker's full product suite of analytical technologies including LC-MS, GC-MS, FT-MS, MALDI-TOF MS and NMR, and sophisticated data management tools for statistical analysis allows you to completely explore the Metabolome.

You need to readily identify Biomarkers and Bruker provides you with the easy to use data analysis tools to make the most sense of the data generated by our battery of fully integrated analytical systems.

Bruker systems can fully identify, measure, and monitor the distribution of a host of important intrinsic metabolites. Go deeper into the Metabolome than ever before with Bruker.

To see results made possible in Metabolomics studies with Bruker systems, order your free copy of the Metabolomics Poster Collection at www.bruker.com/poster



www.bruker.com/metabolomics

#### LC-MS/GC-MS/NMR

### Innovation with Integrity

## MONDAY, OCTOBER 3, 2011

7:30 – 9:00 am	Asilomar Breakfast for on-site lodgers, Crocker Dining Hall. Ticket required.
9:00 – 11:50 am	Morning Session, <i>Chris Beecher presiding</i> Human Diseases
9:00 – 9:35 am	<b>Rima Kaddurah-Daouk</b> , <i>Duke University</i> Pharmacometabolomics
9:35 – 10:10 am	Andrew Patterson, Pennsylvania State University Metabolomic Applications in Translational Medicine
10:10 – 10:40 am	Coffee Break
10:40 – 11:15 am	<b>Bill Wikoff</b> , <i>UC Davis</i> The Impact of Gut Microbes on Human Metabolism
11:15 – 11:50 am	<b>Theresa Pedersen</b> , <i>USDA</i> Lessons from the Development of Targeted Quantitative Profiles of Low Abundance Endogenous Metabolites
12:00 – 1:00 pm	<b>Asilomar lunch for all participants</b> , <i>Crocker Dining Hall.</i> <i>Asilomar meal ticket required.</i>
1:00 – 2:10 pm	Afternoon Session I, <i>Rima Kaddurah-Daouk presiding</i> Fluxes
1:00 – 1:35 pm	Ana Alonso, Ohio State University 13C-Based Flux Analysis of Plant Metabolic Networks
1:35 – 2:10 pm	Christian Metallo, University of California, San Diego Isotope-Based Flux Analysis in Cancer Cells Unravels Novel Pathways in Lipid Biosynthesis
2:10 – 2:40 pm	Coffee Break
2:40 – 4:00 pm	Afternoon Session II, A. Daniel Jones presiding Short Talks from Selected Abstracts
2:40 - 2:50 pm	<b>Nichole Reisdorph</b> , <i>National Jewish Health and the University of Colorado</i> Metabolic and Genomic Profiles of Chronic Obstructive Pulmonary Disease (COPD) in Human Samples and Mouse Models: A Promising Role for Sphingolipids
2:50 - 3:00 pm	<b>Peter Sander</b> , <i>Bruker Daltonik GmbH</i> Novel Approaches for Structure Elucidation and Confirmation for Plant Metabolomics
3:00 - 3:10 pm	<b>Brandi Heath</b> , <i>Pacific Northwest National Laboratory</i> Identification of Metabolites Involved in Extracellular Respiration by Shewanella Oneidensis MR
3:10 - 3:20 pm	Leon Coulier, Netherlands Metabolomics Centre, TNO Towards an Improved Automated Workflow for Metabolite Identification
3:20 - 3:30 pm	Jordan Aerts, University of Illinois at Urbana-Champaign Capillary Electrophoresis Electrospray-Mass Spectrometry for Single-Neuron Metabolomic Profiling

### MONDAY, OCTOBER 3, 2011, continued

3:30 - 3:40 pm	<b>Grace (Xiaolu) Yang</b> , <i>Stanford University</i> A Systematic Investigation of Small Metabolite Interactions with Regulatory Proteins in Yeast
3:40 - 3:50 pm	<b>Bradley S. Evans</b> , <i>University of Illinois at Urbana-Champaign</i> Untargeted Metabolomics for Enzyme Functional Assignment: Rhodospirillium rubrum RubisCO-Like Protein Links S-methyl-thioadenosine Metabolism with Isoprenoid biosynthesis
3:50 - 4:00 pm	<b>Kyuil Cho</b> , <i>University of Illinois at Urbana-Champaign</i> Perturbation-Based Active Pathway Detection for <i>in vivo</i> Enzyme Function Annotation: Correlation Between Metabolite Profiles and metabolic Pathway Activities
4:00 – 6:00 pm	Metabolomics Society: Forming a U.S. National Chapter Lloyd Sumner presiding Meet in conference session room, Chapel. All are welcome to stay for this meeting and participate in discussion.
6:00 – 7:00 pm	<b>Banquet,</b> Seascape Room (left of Crocker Hall, main dining room). Banquet ticket required.
7:15 – 9:30 pm	After-Dinner Program: Genomics and Poster Session 2 Oliver Fiehn, presiding
7:15 - 8:00 pm	<b>Cheryl Kerfeld</b> , <i>DOE Joint Genomics Institute (JGI)</i> and <i>UC Berkeley</i> Sequences and Consequences
8:00 - 9:30 pm	<b>Dessert Reception</b> and <b>Poster Session 2</b> (pages 19 - 20 for poster list)

## **TUESDAY, OCTOBER 4, 2011**

7:30 – 9:00 am	Asilomar Breakfast for on-site lodgers, Crocker Dining Hall.
	Asilomar meal ticket required.

Morning Departures, Check-out is 11:00 am.

### **POSTER SESSION 1 (Fri - Sat)**

Session 1 posters are on display Friday evening through Saturday evening. Presenting authors will attend their posters during the Friday and Saturday evening mixers.

- 1 Diagnosis of Inherited Metabolic Disorders Using a Targeted Metabolomics by Flow Injection Analysis-Tandem Mass Spectrometry Tomas Adam, Palacký University, Olomouc, Czech Republic
- 2 **A Novel Global Lipid Biomarker Workflow from a Complex Biological Sample** Giuseppe Astarita, *Waters Corporation, Milford, MA*
- 3 **Changes in hydrophobic metabolites in Type II Diabetics** Jared N. Bowden, *Montana State University, Bozeman, MT*
- 4 Molecular Imaging Studies of Drugs and Metabolites in Tissue Using Desorption Electrospray Ionization Coupled to Mass Spectrometer / Comparison to MALDI-MS John Chakel, *Prosolia Inc, Indianapolis, IN*
- 5 **Perturbation-Based Active Pathway Detection for** *in vivo* **Enzyme Function Annotation: Correlation Between Metabolite Profiles and Metabolic Pathway Activities** Kyuil Cho, *University of Illinois at Urbana-Champaign, Champaign, IL*
- 6 **Towards an Improved Automated Workflow for Metabolite Identification** Leon Coulier, *Netherlands Metabolomics Centre, TNO, The Netherlands*
- 7 Chemical Derivatization for Sub-Nanomolar Detection of Low Abundance Metabolites by ESI-MS for Expanded Coverage of the Metabolome Alicia DiBattista, *McMaster University, Hamilton, ON, Canada*
- 8 Chemical Diversity in the Glandular Trichome Metabolome of Wild Tomato Accessions E. A. Prabodha Ekanayaka, *Michigan State University, East Lansing, MI*
- A UPLC-QTOF MS Method for Accurate Quantitation of Urinary 6β-Hydroxycortisol and Free Cortisol in a Cohort of Premenstrual Women Jun Han, University of Victoria-Genome BC Proteomics Centre, Victoria, BC, Canada
- 10 Identification of Metabolites Involved in Extracellular Respiration by Shewanella Oneidensis MR-1 Brandi Heath, Pacific Northwest National Laboratory, Richland, WA
- 11 Metabolomic Approach on *Plumbago zeylanica* Using Gas chromatography Coupled with Quadrupole Mass Spectrometry and Data Integration Malaiyandi Jayanthi, *Bharathiar University, Coimbatore, Tamilnadu, India*
- 12 **The MetaCyc Family of Metabolic Databases: Applications to Metabolomics** Peter D. Karp, *SRI International*
- 13 Evaluating Complimentary UPLC/QTofMS Methodologies Applied to an *in vitro* Targeted Metabolomics Workflow Richard J. Lawrence, US Army ECBC, Aberdeen Proving Ground, MD
- 14 **Development of LC-MS Methods for Profiling Protein-Interacting Metabolites** Xijan Li, *Stanford University, Stanford, CA*

- 15 Relative Quantitation and High Resolution Mass Spectrometry Imaging of Cholesterol and 7-Dehydrocholesterol Oxysterols in Smith-Lemli-Opitz Syndrome Mouse Model John A. McLean, Vanderbilt University, Nashville, TN
- 16 Esophageal Cancer Metabolite Biomarkers Detected by LC-MS and NMR Methods Daniel Raftery, Purdue University; West Lafavette, IN
- 17 On-Line Electrochemistry/MS - A Powerful Technique for Fast Prediction of Phase I and II Drug Metabolism Jim Powers, Antec, Palm Bay, FL
- 18 Metabolic and Genomic Profiles of Chronic Obstructive Pulmonary Disease (COPD) in Human Samples and Mouse Models: A Promising role for Sphingolipids Nichole Reisdorph, National Jewish Health and the University of Colorado, Denver, CO
- 19 Novel Approaches for Structure Elucidation and Confirmation for Plant Metabolomics Peter Sander, Bruker Daltonik GmbH, Bremen, Germany
- 20 Coupling Multivariate Statistical Analysis with Static and Dynamic Lipidomic Flux Using High **Resolution LC/MS** Vinit Shah, Merck & Co., Inc., Rahway, NJ
- 21 High Throughput Quantitative Analysis of Melamine and Triazines by MALDI-TOF MS Ajeet Singh, National Chemical Laboratory, Pune, India
- 22 Mycobacteria on Steroids: Metabolite Profiling using Isotopically Labeled Cholesterol Suzanne T. Thomas, Stony Brook University, Stony Brook, NY
- 23 In vivo Solid-Phase Microextraction: A New Sample Preparation Method for Untargeted LC-MS Metabolomics Dajana Vuckovic, University of Waterloo, Waterloo, ON, Canada
- 24 **Dansylated Dipeptide Retention Time Database** Manhong Wu, Stanford University, Stanford, CA
- 25 A Systematic Investigation of Small Metabolite Interactions with Regulatory Proteins in Yeast Grace (Xiaolu) Yang, Stanford University, Stanford, CA
- Targeted Metabolomics by LC- and FIA-MS/MS Delineates a Human Response to Ionizing 26 Radiation

Shucha Zhang, Fred Hutchinson Cancer Research Center, Seattle, WA

### **POSTER SESSION 2 (Sun-Mon)**

Session 2 posters are on display Sunday morning through Monday evening. Presenting authors will attend their posters during the Sunday and Monday evening mixers.

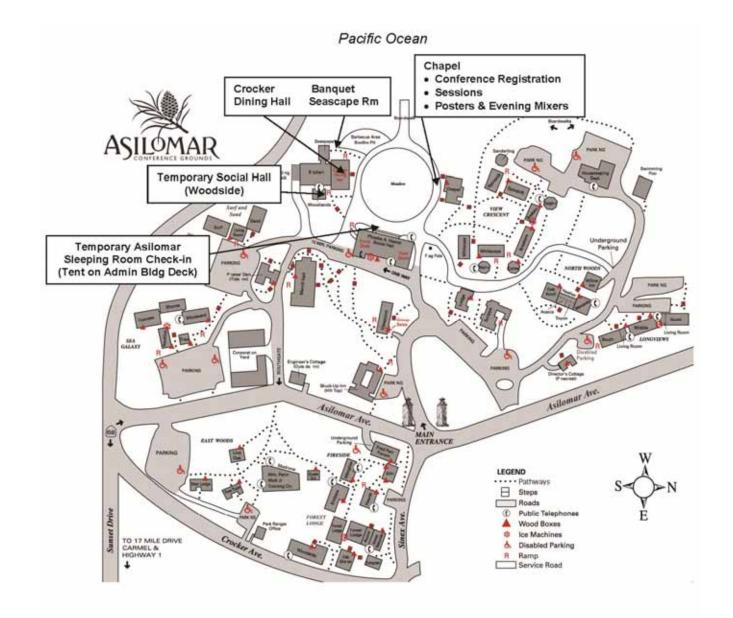
1 Capillary Electrophoresis Electrospray-Mass Spectrometry for Single-Neuron Metabolomic Profiling

Jordan Aerts, University of Illinois at Urbana-Champaign; Champaign, IL

- 2 **Dissecting Drug Mechanism by Metabolic Profiling of Yeast Sterols** Stephan Baumann, *Agilent Technologies*
- 3 **Targeted LC/MS Based Metabolomic Analysis Reveals Altered Metabolic Substrate Utilization in Renal Cortex in Diabetic Nephropathy** Carolyn L. Buller, *University of Michigan; Ann Arbor, MI*
- 4 Structural Elucidation of *in vitro* and *in vivo* Metabolites of Lapatinib by DCE Platform and HPLC-UV-MSn Changfu Cheng, *CoNCERT Pharmaceuticals, Inc.; Lexington, MA*
- 5 **Towards Metabolic Flux Analysis of** *Lesquerella fendleri* **Embryos** Jean-Christophe Cocuron, *Ohio State University; Columbus, OH*
- 6 Laser Desorption/Ionization Mass Spectrometry Mediated by Inorganic Particles for Amino Acid Quantitation Deepika Dhaware, National Chemical Laboratory; Pune, India
- 7 An Automated Data Analysis Pipeline for GC-TOF-MS Metabonomics Studies Xiuxia Du, University of North Carolina at Charlotte; Charlotte, NC
- 8 Untargeted Metabolomics for Enzyme Functional Assignment: *Rhodospirillium rubrum* RubisCO-Like Protein Links S-methyl-thioadenosine Metabolism with Isoprenoid Biosynthesis Bradley S. Evans, *University of Illinois at Urbana-Champaign; Champaign, IL*
- 9 Sensitive and Efficient Identification of Tissue Metabolites by Nano-Liquid Chromatography Coupled with LTQ 14.5 T Fourier Transform Ion Cyclotron Resonance Mass Spectrometry Huan He, *NHMFL; Tallahassee, FL*
- 10 Searching for Metabolic Networks by Tracking Cellular Response to Perturbation Using Untargeted Profiles and Machine Learning Algorithms Joshua Heinemann, *Montana State University; Bozeman, MT*
- 11 Identification of Novel Human and Mouse Vitamin E Metabolites by UPLC-ESIQTOFMS Metabolomics Caroline H. Johnson, *National Cancer Institute, National Institutes of Health; Bethesda MD*
- 12 **Metabolomic Profiling to Evaluate the Effects of Caloric Restriction on Aging** Indu Kheterpal, *Pennington Biomedical Research Center, Louisiana State University System; Baton Rouge, LA*
- 13 Metabolomics at High Spatial Resolution: Mass Spectrometric Imaging of Plant Metabolites at Single Cell Level Young Jin Lee Jong State University: Amag. 14

Young-Jin Lee, Iowa State University; Ames, IA

- 14 Quantitative Determination of a Thiol Containing tri-Peptide L-α-aminoadipoyl-L-cysteinyl-Dvaline in Cell Extracts of Penicillium chrysogenum Using IP-RP-UPLC-MS/MS Reza Maleki Seifar, *Delft University of Technology; Delft, The Netherlands*
- 15 Capillary Electrophoresis Mass Spectrometry-Based Metabolomics Reveals Ethanolamine Phosphate as a Major Depression Biomarker Yoshiaki Ohashi, *Human Metabolome Technologies; Yamagata, Japan*
- High Speed and High Performance Precursor and Fragment Ion Analysis in Qualitative and Quantitative Metabolomics
  Jeffrey S. Patrick, *LECO Corporation*
- 17 Quantitation of Bacterial Quorum Sensing Molecules Using Laser Desorption Ionization Mass Spectrometry Venkateswarlu Panchagnula, *National Chemical Laboratory, Pune, India*
- 18 Combination of SPME as Non-Invasive Sample Preparation Technique and GCxGC-TOFMS for High Resolution Profiling of Metabolites in Apples: Method Development Considerations and Potential of New *in vivo* SPME Formats Sanja Risticevic, *University of Waterloo; Waterloo, ON, Canada*
- 19 Quality Control of High-Throughput Metabolomics to Support Physiological Investigation of Saccharomyces cerevisiae in Industrial Synthetic Biology Celeste Sandoval, *Amyris Inc; Emeryville, CA*
- 20 **Tuber-Specific Gene Silencing to Lowering Acrylamide in Potatoes** Roshani Shakya, *J R Simplot Company; Boise, ID*
- 21 **Ovarian Cancer Metabolomic Dynamics Using GCxGC-MS** Mark P. Styczynski, *Georgia Institute of Technology; Atlanta, GA*
- 22 Quantitative and Qualitative Profiling of Oxylipins and Phospholipins Using Novel State-of-the-Art Mass Spectrometry Rob J. Vreeken, Leiden University; Leiden, The Netherlands
- 23 **Comprehensive GC×GC-TOF MS Analysis in Human Metabolomic Studies** Petr Wojtowicz, *Laboratory for Inherited Metabolic Disorders; Olomouc, Czech Republic*
- 24 Simultaneous Identification and Quantification of Multiple Classes of Metabolites in Serum by LC-ESI-MS/MS Jun Feng Xiao, *Georgetown University; Washington, DC*
- 25 Unknown Compounds Identified using GC-APCI-TOF Based Metabolic Profiling of a Corynebacterium Glutamicum ΔprpD2 Mutant Strain Sandy Yates, *Bruker Daltonics; Fremont, CA*
- 26 **Comprehensive Workflow for Metabolic Profiling of Secondary Metabolites from Myxobacteria** Gabriela Zurek, *Bruker Daltonik GmbH; Bremen, Germany*



### MONTEREY BAY AREA ATTRACTIONS

Sunday afternoon is scheduled free time. You are encouraged to relax on your own or with your fellow attendees. Look for sign-ups in the session room for those interested in group activities. Do you have a car and wish to visit the aquarium, take a hike, or scenic drive? Do you want to rent bikes with others and tour around the area? Do you want to rent some clubs and play golf? Be an instigator and list your activity on the sign-up board for others to join you.

#### Some Ideas...

From historic adobes and landmarks to Fisherman's Wharf and the Monterey Bay Aquarium, Monterey has something for everyone. Visit Steinbeck's Cannery Row, Colton Hall and the Monterey Museum of Art. Stroll the recreational trail along the coast or see the wildlife close-up on a kayak adventure on the Bay.

When in Pacific Grove don't forget to check out the Monarch butterflies which make PG home for the winter, Asilomar State Beach, historic bed and breakfast inns, Lover's Point and the Pacific Grove Museum of Natural History.

Pebble Beach attractions include the 17-Mile Drive, Stillwater Cove, the Lone Cypress and an array of worldclass golf courses. You can access 17-Mile Drive free-of-charge on foot or bike or enter by car for a fee.

Carmel Valley is home to many wineries, farms, ranches and the beautiful Garland Ranch Regional Park.

And don't miss Big Sur with its Esalen Institute, Henry Miller Memorial Library, Point Sur Lighthouse, camping, hiking, beautiful redwood groves and excellent whale-watching.

<b>Peninsula Attractions</b> Please visit www.monterey.com and click "Attractions" to view more details.			
Fishermans Wharf	140 W. Franklin St.	Monterey, CA	(831) 649-6544
Monterey Bay Aquarium	886 Cannery Row	Monterey, CA	(831) 648-4888
Monterey Bay National Marine Sanctuary	299 Foam St., Suite D	Monterey, CA	(831) 647-4201
Monterey Bay Scenic Tours	406 Calle Principal	Monterey, CA	(831) 372-6278
Monterey Bay Whale Watch	P.O. Box 52001	Pacific Grove, CA	(831) 375-4658
National Steinbeck Center	One Main St.	Salinas, CA	(831) 775-4725
Pacific Yachting & Sailing	790 Mariner Park Wy	Santa Cruz, CA	(800) 374-2626

Additional information on local sights and the Asilomar State Beach may be found at the Asilomar temporary Front Desk or temporary Social Hall.