## The History of Magnetic Sector Mass Spectrometry at VG - Micromass - Waters

### Mike Morris, Bob Bateman, Tim Riley, Lance Nicolaysen, Viki Brooks

#### EARLY DAYS

The commercial history of mass spectrometry in Manchester, England, dates back to the 1940s with the development of a mass spectrometer by Metropolitan Vickers for the separation of Uranium isotopes (MS1) for James Chadwick at the University of Liverpool. Metropolitan Vickers became AEI




(Associated Electrical Industries).

Vacuum Generators was a company based in the south of England manufacturing components for vacuum systems. Robert Craig was instrumental in the magnetic sector business at AEI. He joined VG in 1968, and VG Micromass was formed in

Robert Craig

The first instrument manufactured by VG Micromass was the MM1 1cm radius 180° magnetic sector instrument for residual gas analysis. This was followed by the 6cm radius single focusing MM6 in 1970 and the 12cm radius MM12 in 1971. In parallel with this, quadrupole mass filters were also introduced, with the Q7 (m/z range 120)





VG Micromass MM-7

and the Q8 (m/z range 300).

The timeline for the evolution of the company is shown in the Table below, culminating with the full integration of the VG/

1962	VG Instruments Group formed (Vacuum Generators Ltd)
1970	VG Micromass formed to specialize in MS
1974	VG Organic formed to specialize in Organic MS
1980	VG Analytical Formed
< 1985	VG products distributed in the US by the Kearns Group
1985	VG Instruments buys out Kearns Group
1990	VG Instruments Group purchased by Fisons Instruments
1991	VG Biotech Formed
Jan-95	Fisons announces sale of Fisons Instruments to Thermo Instruments
Mar-95	SEC investigates MS monopoly possibility resulting from Fisons acquisition by Thermo
Mar-96	Micromass Ltd. formed from VG Analytical, Biotech
Mar-96	Micromass Management Buyout Completed
Sep-97	Waters buys Micromass
Jun-02	Full Integration of Micromass with Waters

#### 70-70

In 1974, VG Organic was formed to specialise in organic mass spectrometry. The first double-focusing mass spectrometer constructed by VG was the 7.5" radius, 70° electric sector followed by a 5" radius 70° magnetic sector, and known as the MM 70-70. The first instrument was made for Sheffield University, and was constructed in a vertical geometry - the only VG double-focusing instrument to be built in this orientation.



Subsequent VG 70-70 with Knudsen cell iterations of the 70-70 were engineered in the horizontal plane, and changes were made in the vacuum pumping to accommodate chemical ionisation. The first of these was delivered to the Department of Pharmacology at Oxford University in 1975, and presented to the Museum of Science and Industry in Manchester, England when it was decommissioned in 1995.



Early VG 70-70

breakthroughs in

One of the major magnetic technology was introduced in 1980 with the laminated magnet that minimised stray fields, reduced the hysteresis of the magnet, and essentially eliminated eddy currents which permitted fast scanning. This was particularly pertinent in the environmental analysis field for the quantification of


dioxins.



The advent of commercial fast-atom bombardment (FAB) in the early 1980s was a stimulus in the development of highmass sector instruments, as it allowed the study of

#### ZAB

Work started on the Hintenberger and König reverse geometry ZAB to meet the requirements of John Beynon (Swansea, Wales) to allow the performance of Mass-Analysed Ion Kinetic Energy (MIKES) spectrometry, and acquire CID-MIKES spectra. The ZAB included an 11.75" radius 55° magnetic sector followed by a 15" radius 81° electric sector and had zero first and second order alpha (angular divergence) and beta (energy divergence)

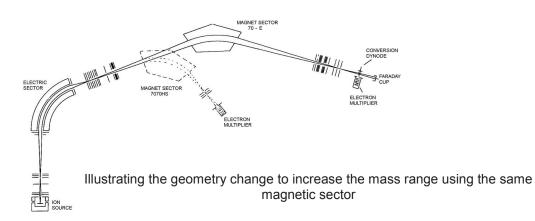


Robert Craig with an early ZAB.

aberrations.

The 'reverse' (BE) geometry of the ZAB instrument was configured with a detector after the magnet as well as after the electric sector, and allowed it to be operated as both a single- and double-focusing instrument. This configuration also allowed for mass selection after the magnet to allow for MS/MS experiments to be undertaken.

#### **HIGH MASS**



The same principle of rotating the magnet pole faces to extend the mass range was also applied to the ZAB series of instruments, with the ZAB-SE including a 26" radius highfield magnet delivering a m/z range of 15,000 at 8kV accelerating potential.



The extended geometry ZAB-SE

#### **AUTOSPEC**

1988 saw the introduction of the tri-sector Autospec at the IMSC Conference in Bordeaux France. This sector instrument, of geometry EBE, used the energy and angular focusing properties of the three sectors to fulfil the doublefocusing requirements of the ion beam at the detector, while still having the advantages of both the 70 series (forward



VG Autospec

geometry, ZAB series geometry,

success in the analysis of large biomolecules, also meant it produced little fragmentation and little structural information. This prompted the development of commercial tandem mass spectrometers with the production of a four-sector ZAB-HF instrument of BEEI geometry (1984), with a collision cell positioned between the two electric sectors. The extended geometry ZAB-SE BEEB foursector was produced in VG ZAB four sector tandem mass spectrometer 1986, with a floor space requirement of 9m x 3.5m VG Analytical also introduced the first commercial magnetic sector-quadrupole hybrid MS/MS instrument, the VG 70-EQ that consisted of a VG-70E for precursor ion selection, an RF-

instruments.




VG Autospec -6F tandem mass spectrometer

version of the was made in

> quadrupole that allowed for the operation of the quadrupole at 6kV above ground.

only quadrupole gas collision cell, and a modified 12-12



# Waters

In 1990, an array detector was introduced as the final

detector in a multi-sector tandem instrument. the ZAB-T with

a novel focal-plane geometry as the second analyser. These

The last sector instrument from the VG-Micromass-Waters stable - Autospec #889 - was shipped from the Wilmslow facility in the UK in December 2016.



Final test for the last Autospec with Brian Green, Martin Elliott, Tom Merrer and Bob Bateman

#### MS/MS

The soft ionisation characteristic of FAB, which led to its




tandem

sector

of the

The

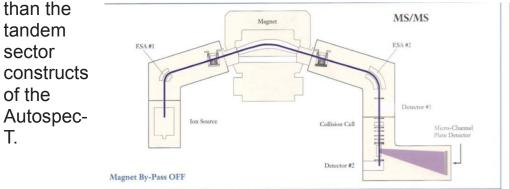


devices were particularly suited to the collection of product ion mass spectra with minimal chemical noise. The instruments themselves, however, were substantial pieces of hardware.



**OA-TOF** 

In 1989, Jim Dawson and Mike Guilhaus of the University of New South Wales, Sydney, published a paper on an orthogonal acceleration time-of-flight analyser, and it was presented at ASMS in 1992. Guilhaus visited VG Analytical on his journey back to Australia to discuss implementation. At VG, the oa-ToF was seen as a potential second analyser in a tandem instrument as a simpler and smaller configuration



Ion optical arrangement of the Autospec oa-ToF



implementation led to a number instrumental

Autospec oa-ToF

developments, including the Autospec oa-ToF.

VG 70-SEQ tandem mass spectrometer

**REFERENCE:** R H Bateman in K R Jennigs (Ed.) A History of European Mass Spectrometry, IM Publications, (2012).